Please read and save this Repair Parts Manual. Read this manual and the General Operating Instructions carefully before attempting to assemble, install, operate or maintain the product described. Protect yourself and others by observing all safety information. The Safety Instructions are contained in the General Operating Instructions. Failure to comply with the safety instructions accompanying this product could result in personal injury and/or property damage! Retain instructions for future reference. AMT reserves the right to discontinue any model or change specifications at any time without incurring any obligation.

©2020 AMT Pump Company, A Subsidiary of The Gorman-Rupp Company, All Rights Reserved.

Periodic maintenance and inspection is required on all pumps to ensure proper operation. Unit must be clear of debris and sediment. Inspect for leaks and loose bolts. Failure to do so voids warranty.

Bronze Centrifugal Pump

Refer to pump manual 1808-634-00 for General Operating and Safety Instructions.



DESCRIPTION

AMT Bronze Centrifugal pumps are designed for use with most gravity fed service applications requiring chemical processing and dirty water transfer. All models are fitted with a self-cleaning stainless steel impeller for maximum 1/8" diameter solids handling. Pumps are designed to handle liquids with solids content or dissolved solids and debris. Handles liquids from 40° to 180° F (4° to 82° C). For use with nonflammable, non-abrasive liquids compatible with pump component materials.

READ AND FOLLOW ALL INSTRUCTIONS

AWARNING

To reduce the risk if injury, installation should be done by a qualified electrician.

IMPORTANT SAFETY INSTRUCTIONS

Save these instructions

When installing and using this electrical equipment, basic safety precautions should always be followed:

For specific safety precautions for installation and electrical connection information and to reduce the potential for fire, electric shock, or injury, read and follow all information and instructions contained in the form 1808-634-00, Electric Motor Driven Pumps Operating Instructions.

INSTALLATION

When installing this pump in a "Permanent" fixed-bolted down location install one each of the four rubbers washers under each slot in the motor adapter (Ref #) foot. (Note: The washer come with the pump attached to the pump handle with a cable). This will minimize vibration and provide a positive flat surface for the pump foot.

MAINTENANCE

AWARNING

Make certain that unit is disconnected from power source before attempting to service or remove any components!

MECHANICAL SEAL REPLACEMENT

Refer to Figures 1 and 2

IMPORTANT: Always replace seal seat (Ref. No. 9) and seal head (Ref. No. 10) to ensure proper mating of mechanical seal components.

 Unthread fasteners (Ref. No. 5) and remove casing (Ref. No. 13) and casing seal (Ref. No. 8) Unscrew impeller (Ref. No. 12) from motor shaft. Remove shims (Ref. No. 11) and retain for reassembly.

NOTE: Some motors use an open end 7/16" wrench across flats on rear of motor shaft (remove bearing cap for access) to prevent shaft from turning. Other motor shafts have a screwdriver slot instead of flats.

- 3. Slide old seal head from motor shaft.
- 4. Unthread fasteners (Ref. No. 6) and remove assembled adapter (Ref. No. 4) and casing cover (Ref. No. 7) from motor mounting face.
- 5. Pry seal seat from rear of casing cover with a screwdriver.
- 6. Clean casing cover seal seat recess before inserting new seal parts.
- Wet rubber portion of new seal seat with light coating of soapy water.
 Press seal seat squarely into adapter recess. Avoid scratching polished surface

NOTE: Handle all seal parts with extreme care and attention to keeping them clean. Do not touch polished faces with your hands. Do not put lubricants of any kind on seal faces; this can cause seal to leak.

- 8. Inspect polished face of seal seat and polished face of seal head to ensure they are clean and not marred.
- 9. Using a clean cloth, wipe shaft and make certain that it is perfectly clean.
- Slide assembled adapter and casing onto motor mounting face. Attached with fasteners.

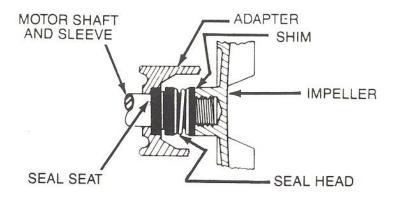


Figure 1 - Mechanical Seal Replacement

Bronze Centrifugal Pump

 Wet inside rubber portion of new seal head with a light coating of soapy water. Slide head onto motor shaft.

IMPORTANT: Reinstall any shims or spacers, which may have been removed onto motor shaft before installing impeller.

- 2. Screw impeller back in place, tightening until it is against shaft shoulder.
- 13. Replace casing seal and casing. Attach with fasteners.

IMPORTANT: Always inspect casing seal when disassembled. Use a light oil or grease for ease of installation.

SHIM ADJUSTMENT

When installing a replacement impeller (Ref. No. 12), motor (Ref. No. 1), casing (Ref. No. 13), casing cover (Ref. No. 7) or adapter (Ref. No. 4) it may be necessary to vary number of shims (Ref. No. 11) to ensure proper running clearance between impeller and casing. Proceed as follows:

NOTE: A proper running clearance is less than 0.016".

- 1. For component replacement other than motor, add one (0.10") shim in additional to those removed originally.
- For motor replacement, add two (0.10") shims in addition to shims removed during disassembly.
- Disassemble and reassemble pump as described for component being replaced in applicable steps under MECHINCAL SEAL REPLACEMENT.

IMPORTANT: Be sure that casing is snugly in place and check shaft to make sure it is turning freely (use screwdriver or 7/16" open end wrench on end of motor shaft to turn). If it turns freely, check to ensure that casing cover and casing are fitted "metal to metal" and adaptor and motor are fitted "metal to metal" where they meet on outside. If they are not, tighten fasteners (Ref. Nos. 5 and 6) and recheck shaft for free turning. Tighten carefully, turning shaft while tightening so that motor bearings are not damaged in the event that too many shims were installed. If shaft seizes before fasteners are completely tight, disassemble pump and remove one shim and repeat reassembly.

Bronze Centrifugal Pump

For Repair Parts contact dealer where pump was purchased.

Please provide following information:

- -Model Number
- -Serial Number (if any)

Part description and number as shown in parts list

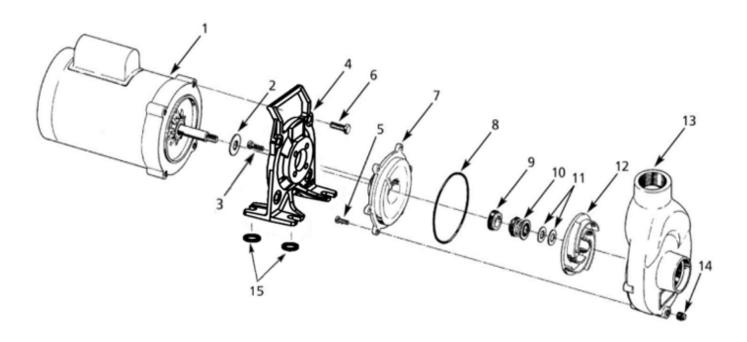


Figure 2 - Repair Parts Illustrations

Repair Parts List

		Part Number for Models				
Description	388F-97	388G-97	388H-97	388J-97	388K-97	Qty
Motor	1626-301-00	1626-302-00	1626-303-00	1626-304-00	1626-305-00	1
Slinger Washer (not required)	Incl. w/Ref 4	Incl. w/Ref 4	Incl. w/Ref 4	Incl. w/Ref 4	Incl. w/Ref 4	1
Fastener	Incl. w/Ref 7	Incl. w/Ref 7	Incl. w/Ref 7	Incl. w/Ref 7	Incl. w/Ref 7	4
Adapter Kit	3880-030-95	3880-030-95	3880-030-95	3880-030-95	3880-030-95	1
(includes Ref. Nos. 2, 4 and 6)						
Fastener	Incl. w/Ref 13	Incl. w/Ref 13	Incl. w/Ref 13	Incl. w/Ref 13	Incl. w/Ref 13	6
Fastener	Incl. w/Ref 4	Incl. w/Ref 4	Incl. w/Ref 4	Incl. w/Ref 4	Incl. w/Ref 4	4
Casing Cover Kit	2104-003-97	2104-003-97	2104-003-97	2104-003-97	2104-003-97	1
(includes Ref. Nos. 3 and 7)						
Casing Seal - Buna-N (standard)	2104-004-00	2104-004-00	2104-004-00	2104-004-00	2104-004-00	1
Casing Seal - Viton (optional)	2105-023-00	2105-023-00	2105-023-00	2105-023-00	2105-023-00	1
Shaft Seal Assembly - Buna-N (standard)	1640-161-90	1640-161-90	1640-161-90	1640-161-90	1640-161-90	1
Shaft Seal Assembly - Viton (optional)	1640-161-91	1640-161-91	1640-161-91	1640-161-91	1640-161-91	1
Impeller Shim Package	1657-000-90	1657-000-90	1657-000-90	1657-000-90	1657-000-90	1
Impeller Kit	3880-010-97	3880-011-97	3880-012-98	3880-013-98	3880-014-97	1
(includes Ref. Nos. 11 and 12)						
Casing Kit	3880-003-97	3880-003-97	3880-003-97	3880-003-97	3880-003-97	1
(includes Ref. Nos. 5, 13 and 14)						
Pipe Plug	Incl. w/Ref 13	Incl. w/Ref 13	Incl. w/Ref 13	Incl. w/Ref 13	Incl. w/Ref 13	1
Rubber Washer 1" od x 3/4" id x1/8" Thick	*	*	*	*	*	4
	Motor Slinger Washer (not required) Fastener Adapter Kit (includes Ref. Nos. 2, 4 and 6) Fastener Fastener Casing Cover Kit (includes Ref. Nos. 3 and 7) Casing Seal - Buna-N (standard) Casing Seal - Viton (optional) Shaft Seal Assembly - Buna-N (standard) Shaft Seal Assembly - Viton (optional) Impeller Shim Package Impeller Kit (includes Ref. Nos. 11 and 12) Casing Kit (includes Ref. Nos. 5, 13 and 14) Pipe Plug	Motor 1626-301-00 Slinger Washer (not required) Incl. w/Ref 4 Fastener Incl. w/Ref 7 Adapter Kit 3880-030-95 (includes Ref. Nos. 2, 4 and 6) Incl. w/Ref 13 Fastener Incl. w/Ref 4 Casing Cover Kit 2104-003-97 (includes Ref. Nos. 3 and 7) 2104-004-00 Casing Seal - Buna-N (standard) 2105-023-00 Shaft Seal Assembly - Buna-N (standard) 1640-161-90 Shaft Seal Assembly - Viton (optional) 1640-161-91 Impeller Shim Package 1657-000-90 Impeller Kit 3880-010-97 (includes Ref. Nos. 11 and 12) 3880-003-97 Casing Kit 3880-003-97 (includes Ref. Nos. 5, 13 and 14) Incl. w/Ref 13	Description 388F-97 388G-97 Motor 1626-301-00 1626-302-00 Slinger Washer (not required) Incl. w/Ref 4 Incl. w/Ref 4 Fastener Incl. w/Ref 7 Incl. w/Ref 7 Adapter Kit 3880-030-95 3880-030-95 (includes Ref. Nos. 2, 4 and 6) Incl. w/Ref 13 Incl. w/Ref 13 Fastener Incl. w/Ref 4 Incl. w/Ref 4 Casing Cover Kit 2104-003-97 2104-003-97 (includes Ref. Nos. 3 and 7) 2104-004-00 2104-004-00 Casing Seal - Buna-N (standard) 2104-004-00 2105-023-00 Shaft Seal Assembly - Viton (optional) 1640-161-90 1640-161-90 Shaft Seal Assembly - Viton (optional) 1640-161-91 1640-161-91 Impeller Shim Package 1657-000-90 1657-000-90 Impeller Kit 3880-010-97 3880-011-97 (includes Ref. Nos. 11 and 12) 205-023-00 3880-003-97 Casing Kit 3880-003-97 3880-003-97 (includes Ref. Nos. 5, 13 and 14) Incl. w/Ref 13 Incl. w/Ref 13	Description 388F-97 388G-97 388H-97 Motor 1626-301-00 1626-302-00 1626-303-00 Slinger Washer (not required) Incl. w/Ref 4 Incl. w/Ref 4 Incl. w/Ref 4 Fastener Incl. w/Ref 7 Incl. w/Ref 7 Incl. w/Ref 7 Adapter Kit 3880-030-95 3880-030-95 3880-030-95 (includes Ref. Nos. 2, 4 and 6) Incl. w/Ref 13 Incl. w/Ref 13 Incl. w/Ref 13 Incl. w/Ref 14 Incl. w/Ref 4 Incl. w/Ref 3 Incl. w/Ref 4 Incl. w/Ref 3 Incl. w/Ref 3 Incl. w/Ref 4 Incl. w/Ref 3 Incl. w/Re	Description 388F-97 388G-97 388H-97 388J-97 Motor 1626-301-00 1626-302-00 1626-303-00 1626-304-00 Slinger Washer (not required) Incl. w/Ref 4 Incl. w/Ref 7 Incl. w/Ref 9 3880-030-95 3881-030-95 3880-030-95 3881-0	Description 388F-97 388G-97 388H-97 388J-97 388J-97 388J-97 388J-97 388J-97 388J-97 388J-97 388J-97 388K-97 Motor 1626-301-00 1626-302-00 1626-303-00 1626-304-00 1626-305-00 1626-303-00 1626-303-00 1626-303-00 1626-303-00 <td< td=""></td<>

^(*) Standard hardware item, available locally.

Specifications Information and Repair Parts Manual	388F-97 thru 388K-97
NOTES:	

Specifications Information and Repair Parts Manual	388F-97 thru 388K-97
NOTES	
NOTES:	



AMT Pump Company (herein "AMT") 400 Spring Street Royersford, PA 19468 Phone: (610) 948-3800 Fax: (610) 948-5300 www.amtpump.com



General Information

SALES POLICY: AMT products are sold through our established Distributors. We do not sell direct to the consumer or organization not entitled to trade recognition. Therefore, possession of our catalogs and/or price list(s) does not infer an offer to sell.

MINIMUM ORDER: We appreciate your order, however, all orders are subject to a minimum \$35.00 net invoice charge (excluding freight). This applies to all pump and parts purchase orders.

PRICES: Prices are subject to change without notice. All orders accepted are subject to prices in effect at time of shipment.

PAYMENT TERMS: Terms, upon establishment of credit, are Net 30 days. Past due accounts may be subject to a service charge of 1.5% per month. Domestic or assignable letter of credit is required for all export trade.

PAST DUE ACCOUNTS: AMT reserves the right to withhold open account shipments on any past due account. Invoices are considered past due after thirty (30) days. In the interest of sound business, all orders are subject to approval of the Credit Department.

SHIPPING INSTRUCTIONS: All shipments will be made F.O.B. the factory. Where instructions for shipment do not appear on the order, the shipment will be made according to our best judgment. Full risk of loss (including transportation delays and losses) shall pass to the customer upon delivery of the products to the carrier at the F.O.B. point. When loss or delay occurs, primary responsibility for tracing rests with the customer. When there is LOSS or APPARENT VISIBLE DAMAGE to a shipment, when tendered for delivery, DO NOT give the carrier a clear receipt. Note such damage on the carrier's delivery receipt and HAVE THE DRIVER SIGN THE RECEIPT.

PRODUCT REVISIONS: AMT reserves the right to discontinue, change or improve its products or any portions thereof without being obligated to provide such a change or improvement for units sold and/or shipped prior to such a change or improvement.

LEAD TIME: Products designated "Quick Ship Product", also referred to as "QSP" will normally be shipped within 24 hours of receipt of a non-cancellable purchase order. Only limited quantities of "QSP" pumps are available

STANDARD LEAD TIME: Lead time is two weeks for all non "QSP" product. AMT reserves the right to revise lead times as required due to availability of materials and all other causes beyond our control.

VIP SHIPMENT: Select AMT and IPT branded pumps are available for next day shipment for non-QSP (Quick Ship Products) items and subjected to a specific model surcharge per unit noted in the respective price book. Requires calling for availability, confirmation and a non-cancellable purchase order or credit card payment prior to shipment. The expedited shipping charges are an additional cost added separately from the VIP charges per item. AMT reserves the right to revise lead times as required due to availability of materials and all other causes beyond our control. QSP quantities are limited as determined by AMT.

ALL purchase orders must be submitted via hard copy sent to AMT customer service department by fax, EDI or e-mail.

RETURN GOODS POLICY: Goods shall not be returned without a return goods authorization number (RGA) issued by AMT customer service. The RGA number must be listed on the packing list. Only current model and part numbers with a valid date code may be returned (within one year from date of purchase). A 20% restocking and packaging charge will apply to all returns. All shipping charges must be pre-paid. No exceptions.

ORDER CHANGES BY CUSTOMER: Orders in process may not be changed except with written consent and may be subject to special charges.

12 Month Limited Warranty

EXTENT AND DURATION OF LIMITED WARRANTY

Coverage: AMT Pump Company (herein "AMT") or IPT Pumps by Gorman-Rupp (herein "IPT") or Gorman-Rupp Industries Division of the The Gorman-Rupp Company, Patterson, or the Gorman-Rupp Company (herein referred to as "G-R Unit) each individually warrants that its products and parts shall be free from defects in material and workmanship for twelve (12) months from the date of purchase by the original end user when installation is made and maintenance is performed in accordance with G-R Unit's recommendations. Wear and tear resulting from use and items normally consumed in use are not covered.

EXCEPTIONS

(A) This Limited Warranty shall not apply to mechanical seals in AMT or IPT pumps and the following products and parts: engines, motors, trade accessories and all other products, components, parts and materials not manufactured by the G-R Units. These items may, however, be covered by the warranties of their respective manufacturers. (B) This warranty does not extend to or apply to any unit which has been repaired or altered at any place other than by a G-R Unit, or by persons not expressly approved by a G-R Unit to make repairs or alterations, nor to any unit the serial number, model number or identification of which has been removed, defaced or altered. (C) This warranty does not extend to any product manufactured by a G-R Unit, which has been subjected to mis-use, neglect, accident, improper installation, or use in violation of instructions furnished by a G-R Unit. (D) Pump Kits: This warranty does not extend to any product sold by a G-R Unit unassembled as a Pump Kit. Pump Kits are warranted against defects in material and workmanship for 60 days from the date of shipment from a G-R Unit. Any Pump Kit parts deemed defective by a G-R Unit will be replaced free of charge within 60 days of shipment. Pump Kits are not returnable for credit.

LIMITATIONS

THE G-R UNITS' SOLE AND EXCLUSIVE WARRANTY WITH RESPECT TO THEIR PRODUCTS AND PARTS IS THIS LIMITED WARRANTY. THIS LIMITED WARRANTY IS IN LIEU OF ALL OTHER EXPRESS AND/OR IMPLIED WARRANTIES, INCLUDING IMPLIED WARRANTIES OF MERCHANTABILITY AND FITNESS FOR PARTICULAR PURPOSE.

EXCLUSIVE REMEDY AND DAMAGES


The sole and exclusive remedy for breach of this Warranty by a G-R Unit and the entire extent of its liability for such breach or for damages arising from the use of the products and parts covered under this Limited Warranty, shall be as follows:

- 1. Repair or Replacement: If inspection shows that any G-R Unit product or part covered under this Limited Warranty is defective in materials or workmanship, the G-R Unit shall repair or replace the defective or non-conforming product or part without charge, whichever the G-R Unit chooses. You must have properly maintained and used the product or part claimed to be defective in accordance with the maintenance schedule or manual, which comes with the product. No allowance will be made for labor, installation, removal, transportation or other charges incurred by you in connection with such repair or replacement.
- 2. To obtain the above remedy:
 - A. Immediately notify the G-R Unit upon discovery of the claimed defect in materials or workmanship and provide the serial number or date code of the product and/or part(s) or provide the G-R Unit with the invoice or bill of sale referencing the product by no later than the expiration date of the warranty period.
 - B. The G-R Unit will advise whether inspection will be necessary and how whether repair or replacement will be made. If inspection by the G-R Unit is necessary, the pump or defective part must be sent freight pre-paid to the G-R Unit. Return shipment will be F.O.B. the G-R Unit's plant.
 - C. Return Goods Authorization Requirement: No product will be accepted for return or replacement without the prior written authorization of the G-R Unit. Upon such authorization, and in accordance with instructions from the G-R Unit, the product will be returned to the G-R Unit, shipping charges prepaid by the Buyer.
- 3. Damages: The G-R Unit's liability for damages for breach of this Limited Warranty shall not exceed the amount of the purchase price of the product or part(s) in respect to which Such damages are claimed. IN NO EVENT SHALL THE G-R UNITS BE LIABLE FOR INCIDENTAL, CONSEQUENTIAL OR SPECIAL DAMAGES FOR BREACH OF THIS LIMITED WARRANTY.

Some states do not allow the exclusion or limitation of incidental or consequential damages, so the above limitation or exclusion may not apply to you. This Limited Warranty gives you specific legal rights, and you may also have other rights, which vary from state to state.



A Gorman-Rupp Company



www.amtpump.com